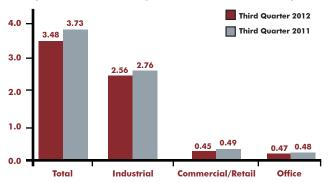


Commercial Real Estate Update With AZCOM Commercial Third Quarter 2012

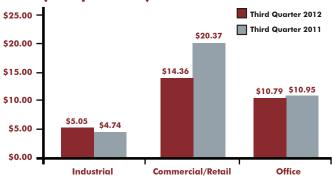


Total Leasing Activity* (Millions of Square Feet Leased)

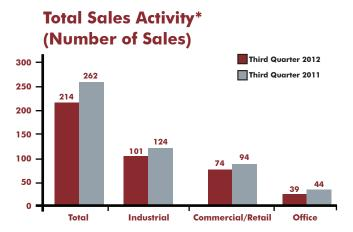


*NOTE: This chart summarizes total industrial, commercial/retail and office square feet leased through TorontoMLS regardless of pricing terms. Source: TREB, Commercial Division

Average Lease Rates* (\$/Sq.Ft. Net)



*NOTE: Average lease rates on TorontoMLS are reported only for those properties sold on a per square foot net basis and for which the selling price was disclosed. Source: TREB, Commercial Division



NOTE: This chart summarizes total industrial and commercial/ retail sales through TorontoMLS regardless of pricing terms. Source: TREB, Commercial Division Average Sale Price



*NOTE: Average sale prices are reported only for those properties for which the selling price was disclosedS. Source: TREB, Commercial Division

Source: TREB Market Watch; Commercial Facts

Land statistics vary tremendously thus for detailed land statistics or for more intensive information regarding the above basic figures and/or all your commercial real estate requirements kindly contact:

Jennifer Azzopardi Dip.M.; A.C.I.I. – Broker of Record



1432 Mayors Manor, Oakville Ontario L6M 3A6 Canada Tel 905 847 1271 Fax 905 847 7693 Email: jennifer@azcomcommercial.com Web: www.azcomcommercial.com